

60

50

40

30

20

10

0

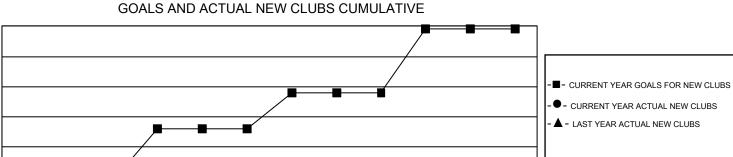
GAT MONTHLY MEMBERSHIP PROGRESS REPORT Results

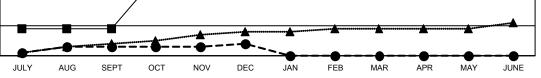
Results as of: 12/31/2021

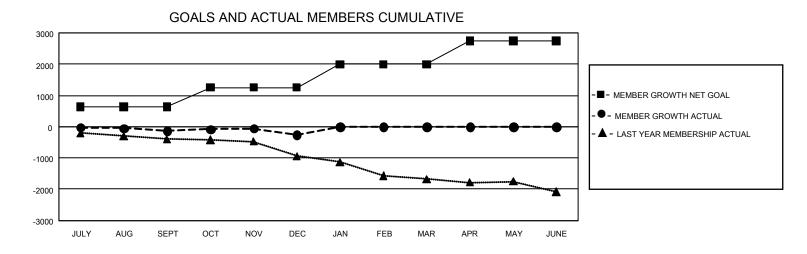
GMT Constitutional Area 1, Group A

REPORT DOES NOT INCLUDE CLUBS IN UNDISTRICTED AREAS.

Clubs				Members			
RESULTS FOR 2021-2022				RESULTS FOR 2021-2022			
QUARTER	NEW CLUB GOAL	NEW CLUBS	DROPPED CLUBS	QUARTER	EMBER GROWTH NET GOAL	MEMBER GROWTH ACTUAL	DROPPED MEMBERS ACTUAL (including transfers)
JULY/AUG/SEPT	27	3	18	JULY/AUG/SEPT	634	1,181	1,113
OCT/NOV/DEC	51	1	11	OCT/NOV/DEC	621	1,005	1,033
JAN/FEB/MAR	36	0	0	JAN/FEB/MAR	747	0	0
APR/MAY/JUNE	63	0	0	APR/MAY/JUNE	744	0	0







DROPPED CLUBS: 29		496 CLUBS OF 1,072 ADDED 1 OR MORE NEW MEMBERS	GENDER DISTRIBUTION		
			MALE	18,209 (63.40%)	
			FEMALE	10,509 (36.59%)	
DROPPED MEMBERS			NON BINARY	2 (0.01%)	
DECEASED	217		PREFER NOT TO ANSWER	1 (0.00%)	
CLUB CANCELLED OTHER	344 1,584	CLICK HERE FOR	TOTAL FAMILY UNIT MEMBERS	s 4,359	
TOTAL 2,145		CUMULATIVE MEMBERSHIP DATA	FAMILY MEMBERS PAYING HALF DUES 2,2		